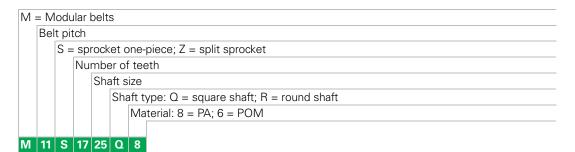
HabasitLINK® Sprocket series M1100





Sprocket availability

Туре	Number of teeth	Diam. of	pitch Ø d _p	Д	\ 1	Hub w	ridth B _∟	Square	bore Q	Ø Roun	d bore R	Standard material
		mm	inch	mm	inch	mm	inch	mm	inch	mm	inch	-
S-C1	12	49.8	2.0	22.2	0.87	25	0.98		1	25	1	PA
S-C1	14	58.0	2.3	26.4	1.04	25	0.98		1	25	3/4/1	PA
S-C1	17	70.2	2.8	32.6	1.28	25	0.98			25	3/4/1	PA
S-C1	19	78.4	3.1	36.8	1.45	25	0.98				1	PA
S-C1	24	98.8	3.9	47.2	1.86	25	0.98	40	1.5	25	1	PA
S-C1	36	148.0	5.8	72.3	2.85	25	0.98	40 / 60	1.5		1	PA

S-C1: machined sprockets. Other sprocket and hub sizes on request.

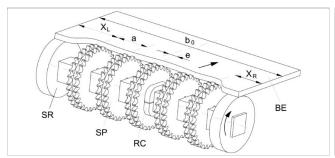
Key ways for round bore shape follow European standards for metric sizes and US standards for imperial sizes. For detailed dimensions see table in the Engineering Guide chapter Design Guide.

Other materials available on request.

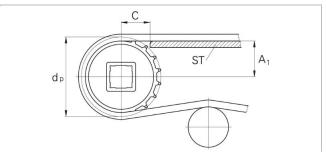


Sprocket one-piece (solid)

Sprocket arrangement



BE Belt **RC** Retainer **SP** Sprocket **b**₀ belt width



The distance $\bf C$ between the sprocket axis and the slider support $\bf ST$ is minimal 14 mm (0.55").

HabasitLINK® Sprocket series M1100



Wearstrips

Between driving shaft and idling sprockets or rollers the belt is carried by a slider support furnished with longitudinal wear strips (SL) from UHMW Polyethylene or other suitable material.

Sprocket positioning

For correct positioning of the center sprocket divide the belt width by the link increment. The rounded result will be an even or an odd number. These numbers are the criteria for offset or no offset, see table.

Belt type	Sprocket	spacing a	Sprock	et edge	Criteria for center	Result of formula	Offset e	Remarks
			distance	(minimal)	sprocket position	(rounded)		
	minimal	maximal	X _L	\mathbf{X}_{R}				Offset to which side
	mm	mm	mm	mm	mm		mm	
	inch	inch	inch	inch	inch		inch	
M1185	50,8	101.6	63,5	63,5	n.a.	n.a.	12,7	right or left side for all belt
	2	4	2,5	2,5			0,5	widths

In addition to the sprockets it is recommended to use support rollers at the belt edges on drive and idling side. Distance of the center of the support roller to the belt edge: X_i and X_n

M1200 sprocket series are applicable with M1185 only in running direction (A).

See page 27, sprocket series M1200.

HabasitLINK® Sprocket series M1100



Numbers of sprockets and wearstrips for M1185

Standard belt width ((nominal)	Number of sprockets per shaft	Number of w	Number of wearstrips		
mm	inch	min. number	Carryway (top)	Returnway (bottom)		
203	8	2	3	2		
254	10	2	3	2		
305	12	2	3	2		
356	14	3	4	3		
406	16	3	4	3		
457	18	3	4	3		
508	20	5	5	3		
559	22	5	5	3		
610	24	5	5	3		
660	26	5	6	4		
711	28	7	6	4		
762	30	7	6	4		
813	32	7	7	4		
864	34	9	7	4		
914	36	9	7	4		
965	38	9	8	5		
1'016	40	9	8	5		
1'067	42	11	8	5		
1'118	44	11	9	5		
1'168	46	11	9	5		
1'219	48	11	9	5		
1'270	50	13	10	6		
1'321	52	13	10	6		
1'372	54	13	10	6		
1'422	56	15	11	6		
1'473	58	15	11	6		
1'524	60	15	11	6		
1'575	62	15	12	7		
1'626	64	17	12	7		

The number of sprockets depends on the belt load and may be different for driving and idling shafts. For calculation of correct sprocket number please use LINK-SeleCalc.

Disclaimer

Product Application Disclaimer (valid for ALL Habasit products and mentioned on all PDS)

This disclaimer is made by and on behalf of Habasit and its affiliated companies, directors, employees, agents and contractors (hereinafter collectively "HABASIT") with respect to the products referred to herein (the "Products"). SAFETY WARNINGS SHOULD BE READ CAREFULLY AND ANY RECOMMENDED SAFETY PRECAUTIONS BE FOLLOWED STRICTLY! Please refer to the Safety Warnings herein, in the Habasit catalogue as well as installation and operating manuals. All indications / information as to the application, use and performance of the Products are recommendations provided with due diligence and care, but no representations or warranties of any kind are made as to their completeness, accuracy or suitability for a particular purpose. The data provided herein are based on laboratory application with small-scale test equipment, running at standard conditions, and do not necessarily match product performance in industrial use. New knowledge and experience may lead to re-assessments and modifications within a short period of time and without prior notice.

EXCEPT AS EXPLICITLY WARRANTED BY HABASIT, WHICH WARRANTIES ARE EXCLUSIVE AND IN LIEU OF ALL OTHER WARRANTIES, EXPRESS OR IMPLIED, THE PRODUCTS ARE PROVIDED "AS IS". HABASIT DISCLAIMS ALL OTHER WARRANTIES, EITHER EXPRESS OR IMPLIED, INCLUDING, BUT NOT LIMITED TO, IMPLIED WARRANTIES OF MERCHANTABILITY, FITNESS FOR A PARTICULAR PURPOSE, NON-INFRINGEMENT, OR ARISING FROM A COURSE OF DEALING, USAGE, OR TRADE PRACTICE, ALL OF WHICH ARE HEREBY EXCLUDED TO THE EXTENT ALLOWED BY APPLICABLE LAW. BECAUSE CONDITIONS OF USE IN INDUSTRIAL APPLICATION ARE OUTSIDE OF HABASIT'S CONTROL, HABASIT DOES NOT ASSUME ANY LIABILITY CONCERNING THE SUITABILITY AND PROCESS ABILITY OF THE PRODUCTS, INCLUDING INDICATIONS ON PROCESS RESULTS AND OUTPUT.